

Steps for download user manual:

Step 1 – Open the website www.cgmpfed.org and click on “Online Purchaser's Agreement”.



The screenshot shows the homepage of the Chhattisgarh State Minor Forest Produce (Trading & Development) Co-operative Federation Ltd. The website has a green header with the organization's name and logo. Below the header is a navigation menu with links: Home, About, Trade of MFP, Resource Management, Tender/Auction, Sale at Fixed Rate, Schemes, Publication, Gallery, and Contact. The main content area is divided into two columns. The left column contains a 'Latest News' section with three items: 'वनोपजों के निश्चित दर पर विक्रय हेतु Sale of Fixed Rate पेज देखें ...', 'लघु वनोपज संग्रहण/ प्रसंस्करण/ आयुर्वेद के लिए इंटरनैशनीय हेतु Recruitment Page देखें', and 'नियमित पदों (प्रबंधक (लेखा), उप प्रबंधक (आंतरिक अंकेक्षण), प्रोग्रामर, कर सहायक एवं आयुर्वेदिक चिकित्सक (संविदा) पर नियुक्ति हेतु जानकारी के लिये Recruitment Page पर देखें'. Below this is a 'More Links' section with a list of links: 'Right to Information', 'Online Payment Module', 'Online Purchaser's Agreement', 'Money Receipts Issued', 'Result of Tender/Offer/Auction', 'Sale Rate of Raw Herbs/Herbal Products', and 'Minimum Support Price Scheme'. A red arrow points to the 'Online Purchaser's Agreement' link. The right column features a large image of a pile of tendu leaves, a 'Welcome' message, and a description of Minor Forest Produce (MFP). It also lists the main tasks of the Federation, including collection and trade of specified MFP, implementation of socio-economic welfare schemes, and ensuring proper price for MFP gatherers.

Chhattisgarh State Minor Forest Produce (Trading & Development) Co-operative Federation Ltd.

Home About Trade of MFP Resource Management Tender/Auction Sale at Fixed Rate Schemes Publication Gallery Contact

Latest News

- वनोपजों के निश्चित दर पर विक्रय हेतु **Sale of Fixed Rate** पेज देखें ...
- लघु वनोपज संग्रहण/ प्रसंस्करण/ आयुर्वेद के लिए इंटरनैशनीय हेतु **Recruitment Page** देखें
- नियमित पदों (प्रबंधक (लेखा), उप प्रबंधक (आंतरिक अंकेक्षण), प्रोग्रामर, कर सहायक एवं आयुर्वेदिक चिकित्सक (संविदा) पर नियुक्ति हेतु जानकारी के लिये **Recruitment Page** पर देखें

More Links

- [Right to Information](#)
- [Online Payment Module](#)
- [Online Purchaser's Agreement](#)
- [Money Receipts Issued](#)
- [Result of Tender/Offer/Auction](#)
- [Sale Rate of Raw Herbs/Herbal Products](#)
- [Minimum Support Price Scheme](#)

Welcome

Minor Forest Produce (MFP)

Minor Forest Produce (MFP) means the produce from various forest species in the form of fruits, seeds, leaves, barks, roots, flowers and grasses etc., including entire plant of medicinal herbs/shrubs. The forest of Chhattisgarh are very rich in these MFP. There are many MFP species of commercial importance in the state.

Chhattisgarh State Minor Forest Produce (Trading & Development) Co-operative Federation Ltd., Raipur is the three tier Co-operative organization created with an objective to promote the trade and development of Minor Forest Produce in the interest of MFP gatherers, on co-operative pattern. Main tasks of the Federation are –

- Collection and trade of following Specified MFP
 - Tendu leaves (*Diospyros melanoxylon roxp*)**
- Implementation of many Socio-economic Welfare Schemes for the tendu leaves gatherer families like free footwear distribution, Scholarship schemes for education of thier children, Insurance schemes for the members of Tendu leaves gatherers, distribution of profit from the trade of Tendu leaves in the form of differed wages etc.
- To ensure that MFP gatherers should get proper price for their produce, Govt. of India has introduced "**Mechanism for Marketing of Minor Forest Produce (MFP) through Minimum Support Price (MSP) and Development of Value Chain**"

Steps for download user manual:

Step 2 – Click on “User Manual for Document Signer Tool ”



Chhattisgarh State Minor Forest Produce (Trading & Development) Co-operative Federation Ltd.

- Home
- About
- Trade of MFP
- Resource Management
- Tender/Auction
- Sale at Fixed Rate
- Schemes
- Publication
- Gallery
- Contact

Latest News

- लघु वनोपज संग्रहण/ प्रसंस्करण/ आयुर्वेद के लिए इंटरनशीप हेतु **Recruitment Page** देखें
- नियमित पदों (प्रबंधक (लेखा), उप प्रबंधक (आंतरिक अंकेक्षण), प्रोग्रामर, कर सहायक एवं आयुर्वेदिक चिकित्सक (संविदा) पर नियुक्ति हेतु जानकारी के लिये **Recruitment Page** पर देखें
- संविदा पदों पर नियुक्ति हेतु जानकारी के लिये **Recruitment Page** पर देखें
- लेन्दु पत्ता विक्रय पर जी.एस.टी. के संबंध में

More Links

- [Right to Information](#)
- [Online Payment Module](#)
- [Online Purchaser's Agreement](#)
- [Money Receipts Issued](#)

Online Purchaser's Agreement

- [User Manual for Document Signer Tool](#)
- [Download JRE](#)
- [Link for Online Purchaser's Agreement Signer Tool](#)

हिंदी संस्करण

2

Steps for Download and Installation of JRE:

Step 1 – Download and installation of JRE.



Chhattisgarh State Minor Forest Produce (Trading & Development) Co-operative Federation Ltd.

- Home
- About
- Trade of MFP
- Resource Management
- Tender/Auction
- Sale at Fixed Rate
- Schemes
- Publication
- Gallery
- Contact

Latest News

- लघु वनोपज संग्रहण/ प्रसंस्करण/ आयुर्वेद के लिए इंटरनशीप हेतु **Recruitment Page** देखें
- नियमित पदों (प्रबंधक (लेखा), उप प्रबंधक (आंतरिक अंकेक्षण), प्रोग्रामर, कर सहायक एवं आयुर्वेदिक चिकित्सक (संविदा) पर नियुक्ति हेतु जानकारी के लिये **Recruitment Page** पर देखें
- संविदा पदों पर नियुक्ति हेतु जानकारी के लिये **Recruitment Page** पर देखें
- तेन्दु पत्ता विक्रय पर जी.एस.टी. के संबंध में

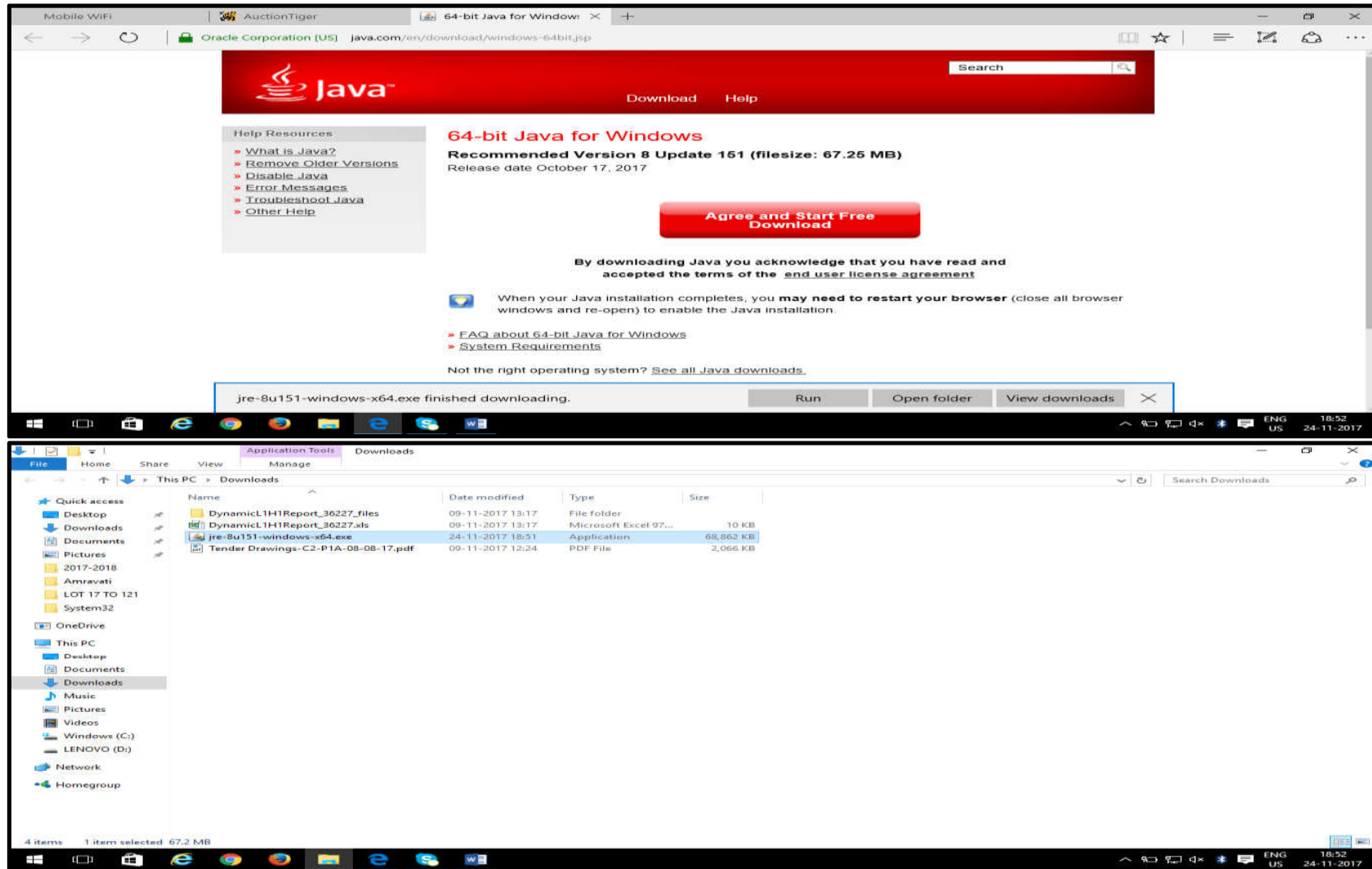
More Links

- [Right to Information](#)
- [Online Payment Module](#)
- [Online Purchaser's Agreement](#)
- [Money Receipts Issued](#)

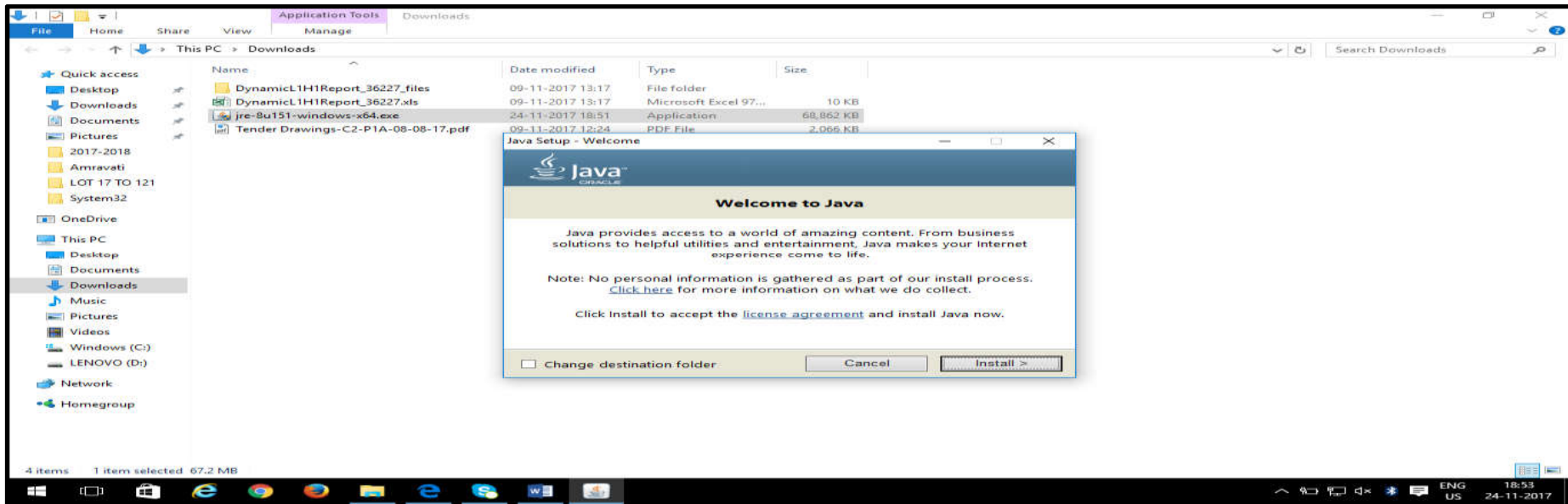
Online Purchaser's Agreement

- [User Manual for Document Signer Tool](#)
- [Download JRE](#)
- [Link for Online Purchaser's Agreement Signer Tool](#)

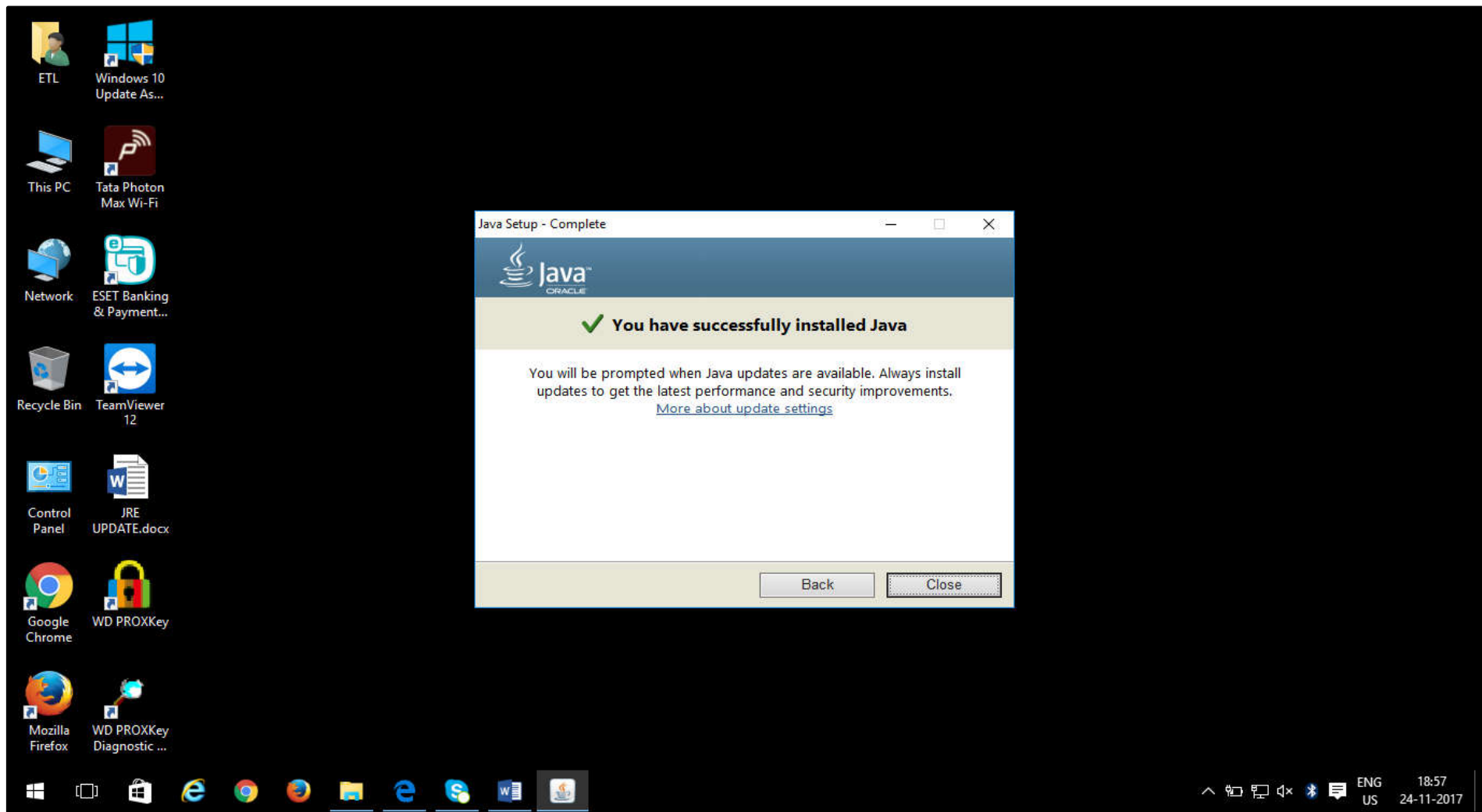
Step 2. Click on “Agree and Start Free Download” and open folder and double click on Installed JRE version.



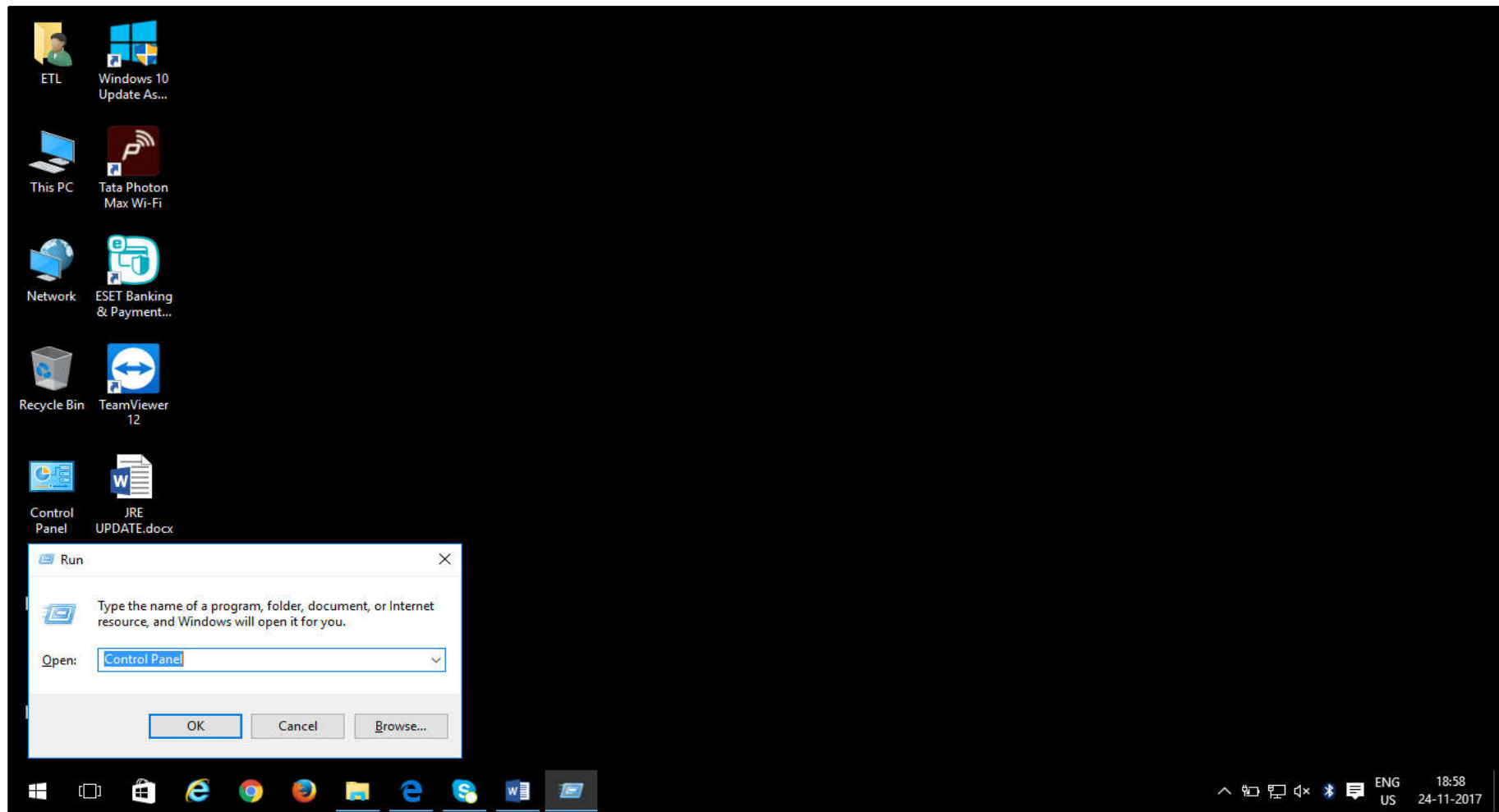
Step 3. Click on Install.



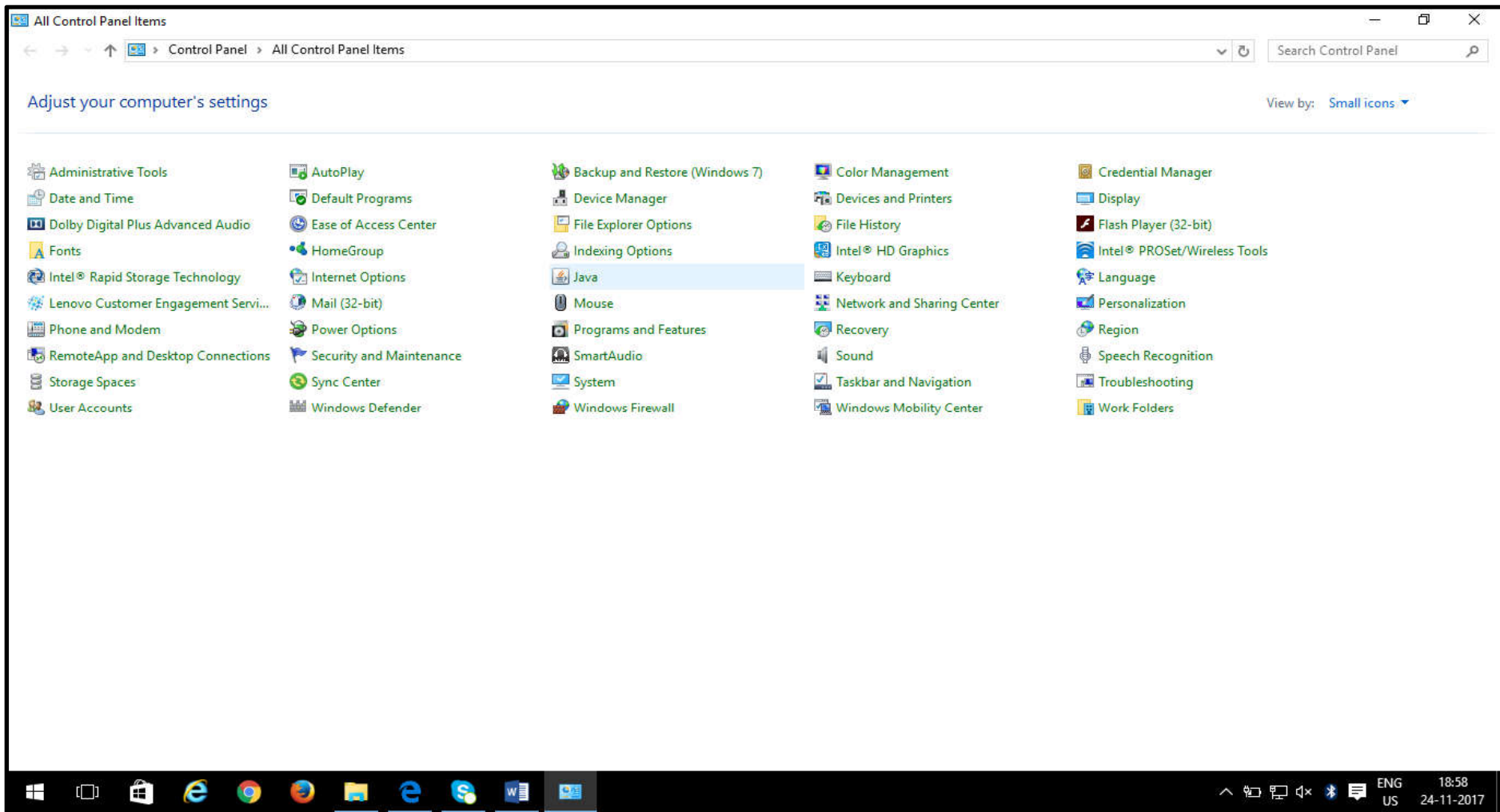
Step 4. Click on Close, once java is installed successfully.



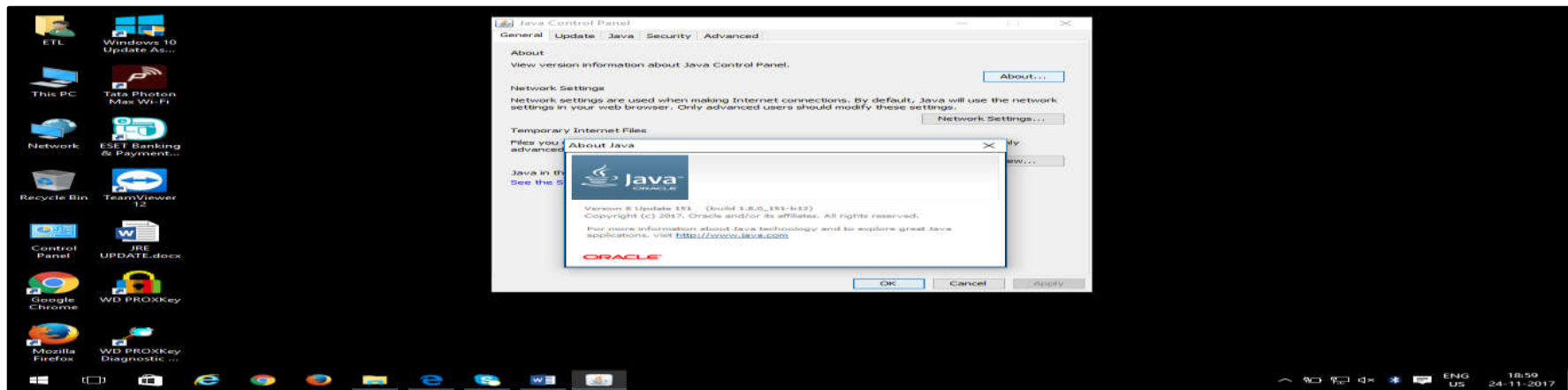
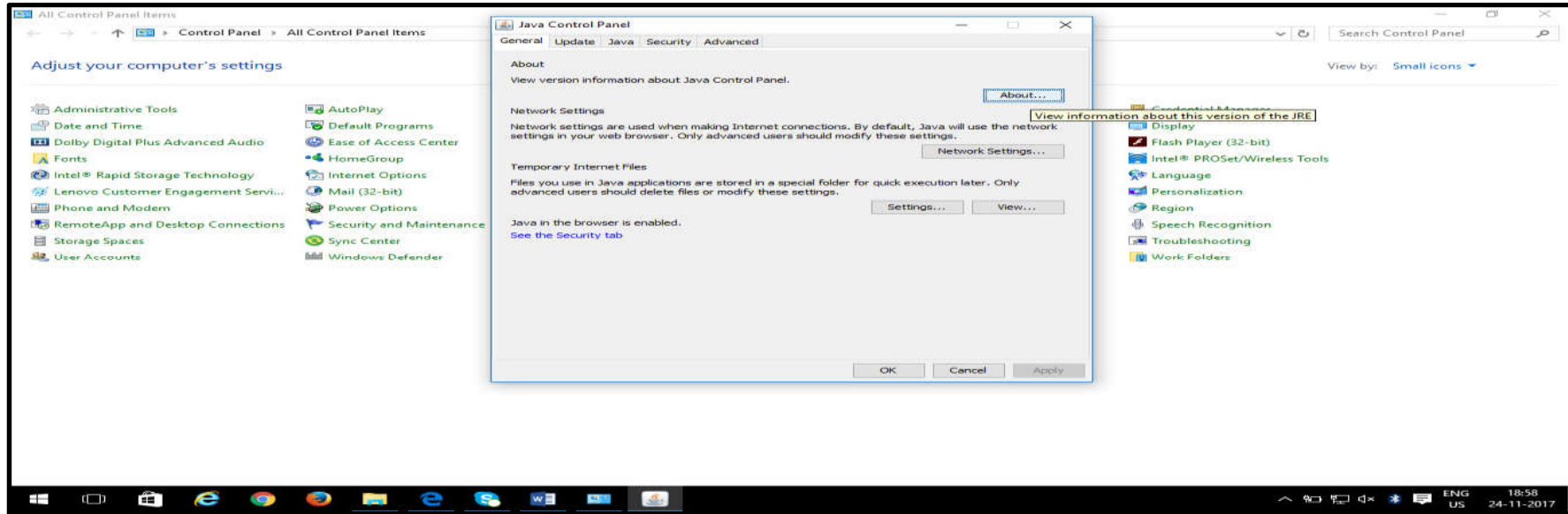
Step 5. Go to Control Panel to verify java installation.



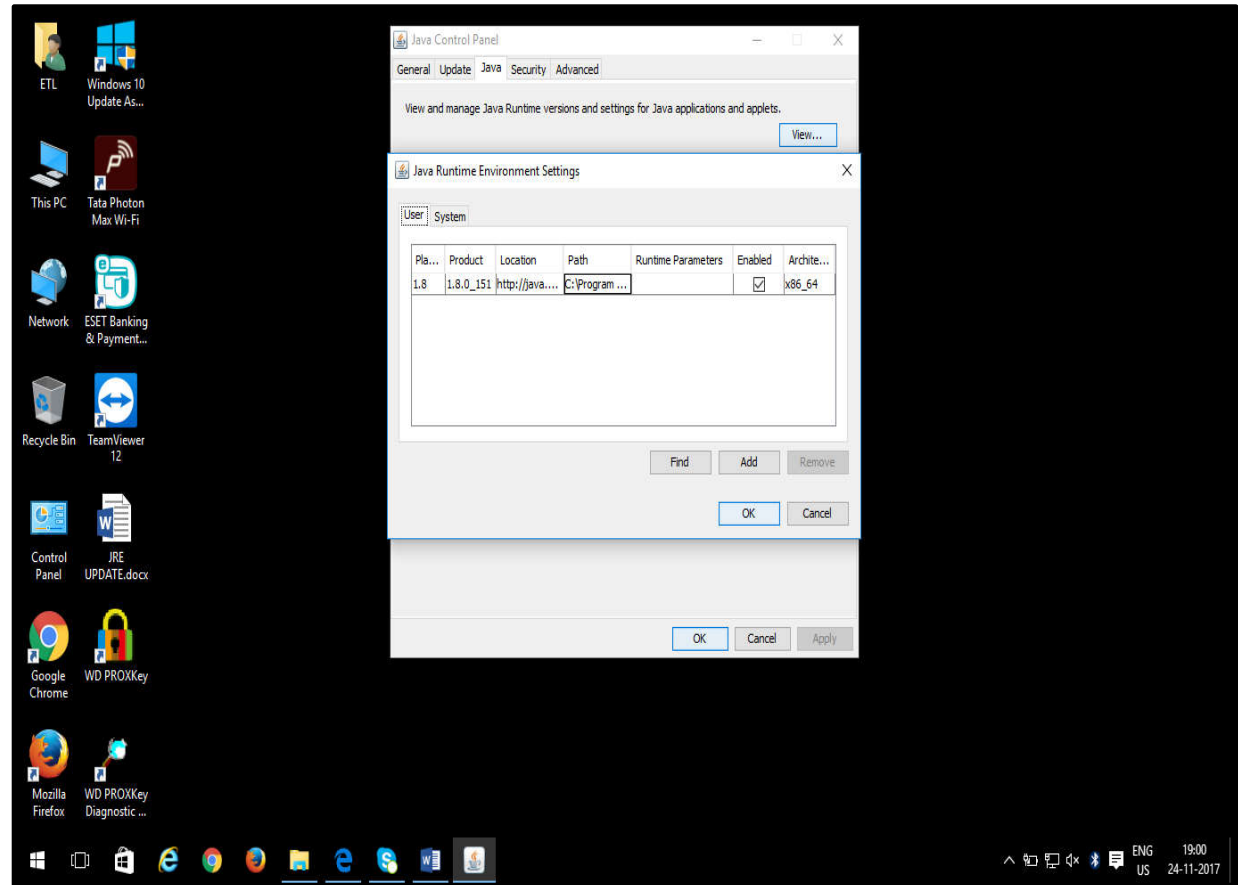
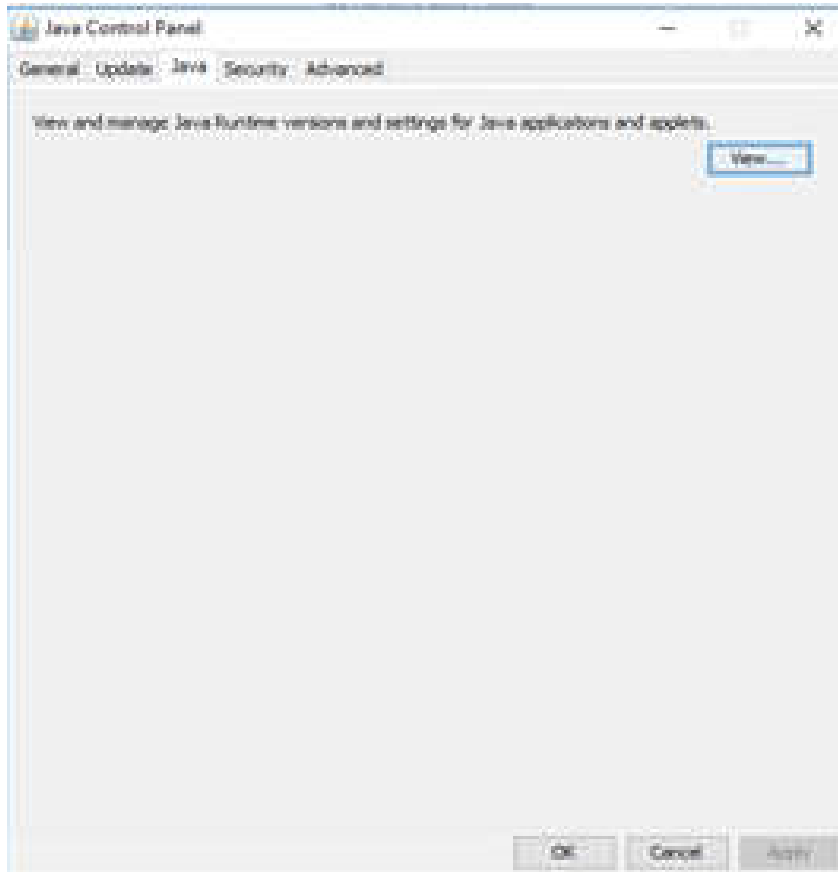
Step 6. Click on “JAVA” icon.



Step 7. Click on “About” to verify JRE version.



Step 8. You can also verify by clicking on “View” in “JAVA” Tab.



Step - 1. Click on Link for Online Purchaser's Agreement Signer Tool



Chhattisgarh State Minor Forest Produce (Trading & Development) Co-operative Federation Ltd.

[हिंदी संस्करण](#)

[Home](#) [About](#) [Trade of MFP](#) [Resource Management](#) [Tender/Auction](#) [Sale at Fixed Rate](#) [Schemes](#) [Publication](#) [Gallery](#) [Contact](#)

Latest News

- लघु वनोपज संग्रहण/ प्रसंस्करण/ आयुर्वेद के लिए इंटर्नशीप हेतु [Recruitment Page](#) देखें
- नियमित पदों (प्रबंधक (लेखा), उप प्रबंधक (आंतरिक अंकेक्षण), प्रोग्रामर, कर सहायक एवं आयुर्वेदिक चिकित्सक (संविदा) पर नियुक्ति हेतु जानकारी के लिये [Recruitment Page](#) पर देखें
- संविदा पदों पर नियुक्ति हेतु जानकारी के लिये [Recruitment Page](#) पर देखें
- तेन्दू पत्ता विक्रय पर जी.एस.टी. के संबंध में

More Links

- [Right to Information](#)
- [Online Payment Module](#)
- [Online Purchaser's Agreement](#)
- [Money Receipts Issued](#)

Online Purchaser's Agreement

- [User Manual for Document Signer Tool](#)
- [Download JRE](#)
- [Link for Online Purchaser's Agreement Signer Tool](#)

Step - 2. Open ETPL PDF Signer file by clicking on it:

The screenshot shows a Windows File Explorer window on the left and the ETPL PDF Signer Component application on the right.

File Explorer: The 'Name' column shows a file named 'Production_ETPL_PDF_Signer.jar' with a size of 14,005 KB. A red arrow points to this file.

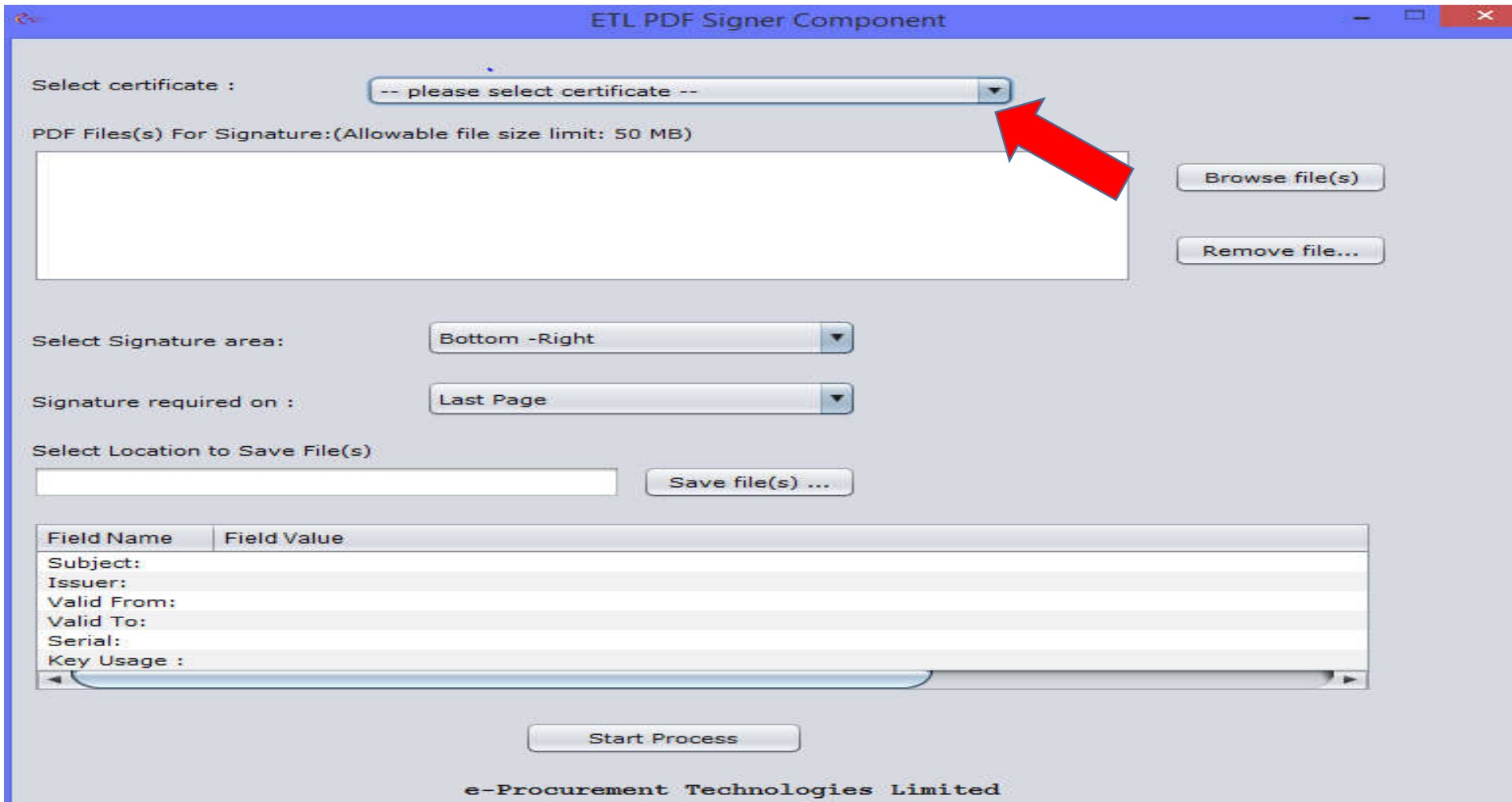
ETPL PDF Signer Component: The application window has the following fields and buttons:

- Select certificate :** A dropdown menu showing 'Test Bidder -(Active)'.
- PDF Files(s) For Signature:** A text area with a limit of 50 MB. Buttons for 'Browse file(s)' and 'Remove file...' are present.
- Select Signature area:** A dropdown menu showing 'Bottom -Right'.
- Signature required on :** A dropdown menu showing 'Last Page'.
- Select Location to Save File(s):** A text input field with a 'Save file(s) ...' button.
- Field Name / Field Value table:**

Field Name	Field Value
Subject:	EMAILADDRESS=testbidder@bid.com, CN=Test Bidder, OU=Test, O=Test Bidder Pvt. Ltd., L=Test, ST
Issuer:	CN=e-Procurement Technologies Ltd. (Internal use only)
Valid From:	Tue Apr 30 10:38:41 UTC+0530 2019
Valid To:	Fri Feb 07 15:07:24 UTC+0530 2020
Serial:	7A0000153375D20AD6F78EA00C000000001533
Key Usage :	Digital Signature, Key Encipherment

At the bottom of the application window, there is a 'Start Process' button and the text 'e-Procurement Technologies Limited'.

Step - 3. Select “Digital Certificate” from dropdown field.



ETL PDF Signer Component

Select certificate : -- please select certificate --

PDF Files(s) For Signature: (Allowable file size limit: 50 MB)

Browse file(s)

Remove file...

Select Signature area: Bottom -Right

Signature required on : Last Page

Select Location to Save File(s)

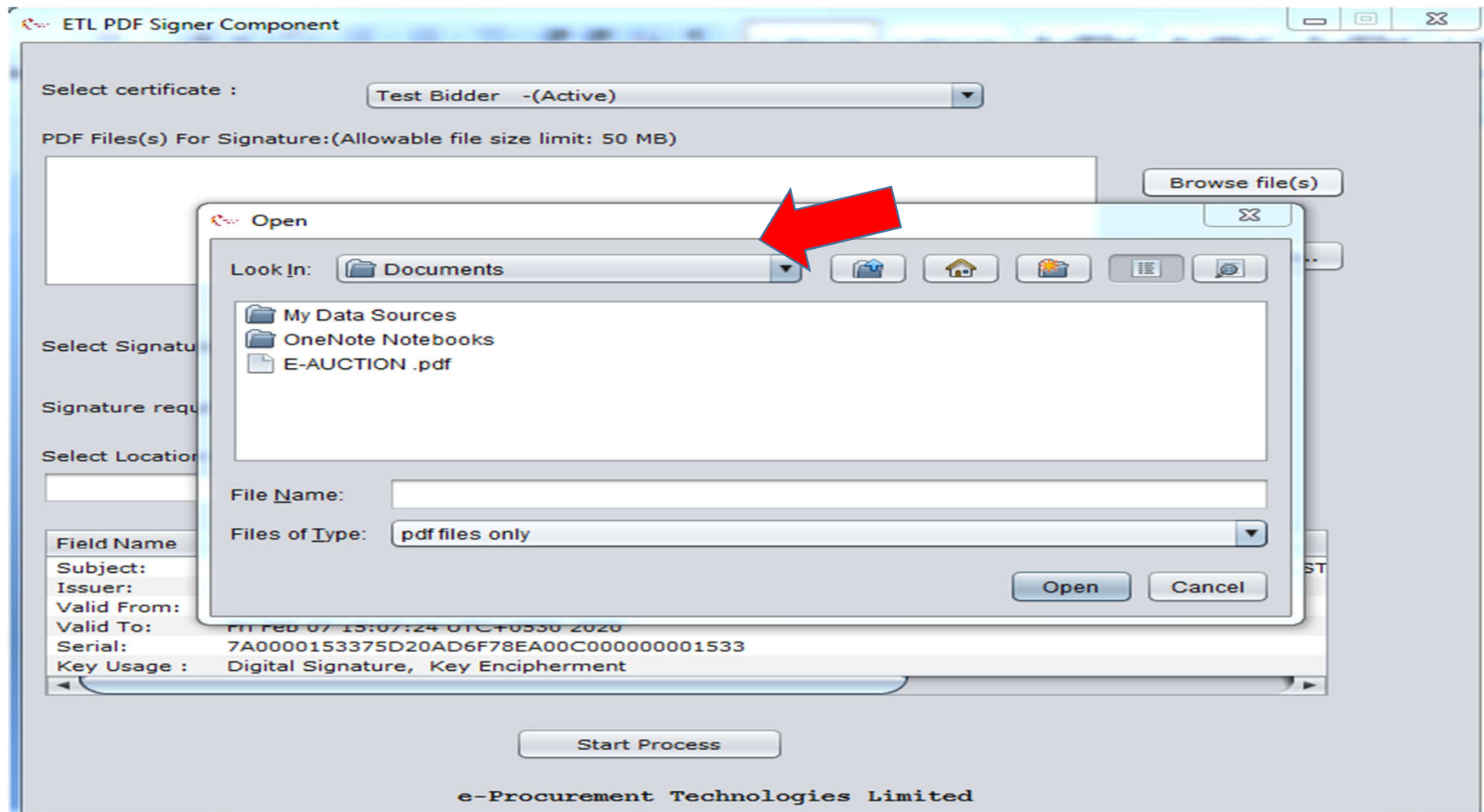
Save file(s) ...

Field Name	Field Value
Subject:	
Issuer:	
Valid From:	
Valid To:	
Serial:	
Key Usage :	

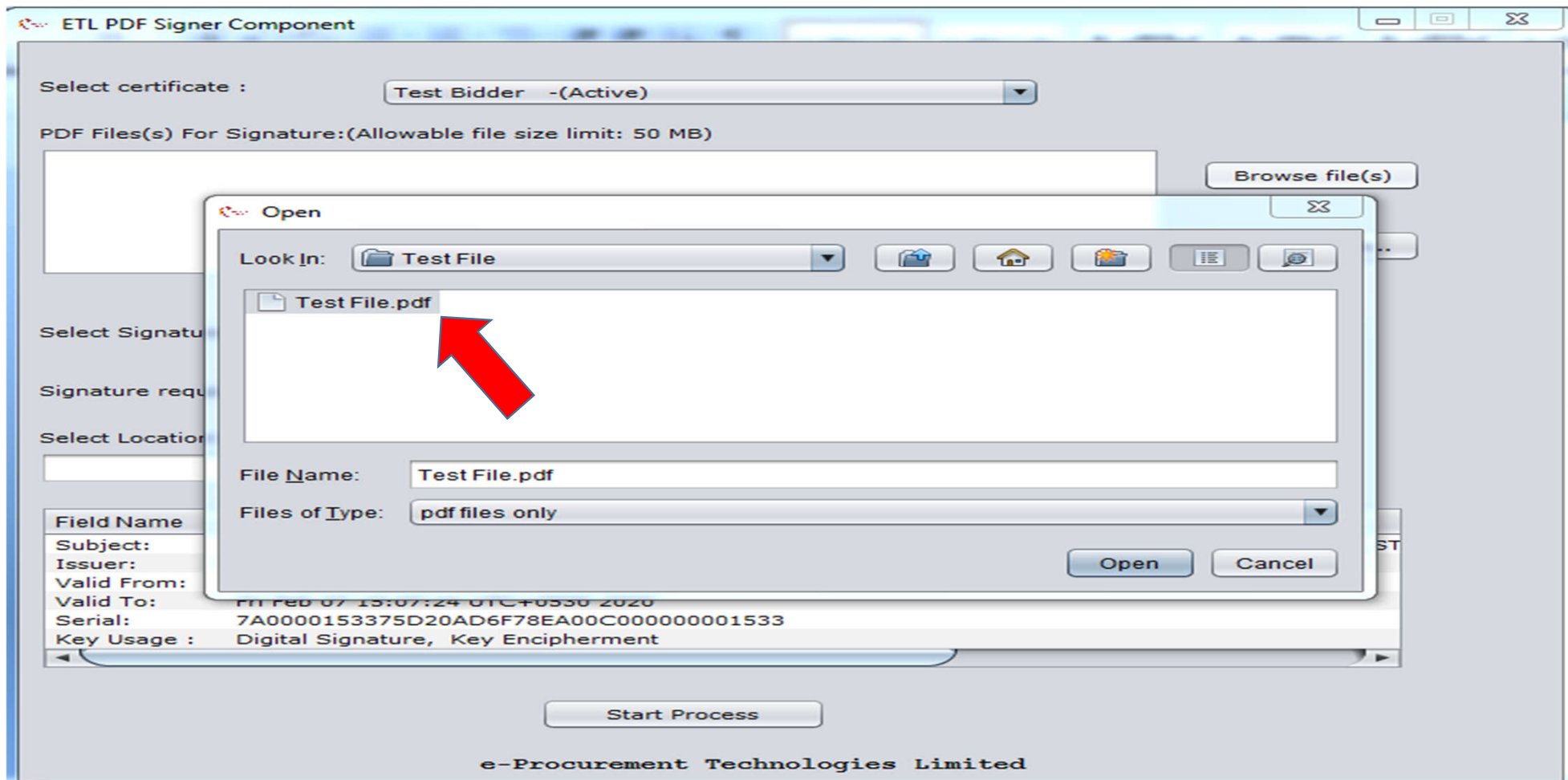
Start Process

e-Procurement Technologies Limited

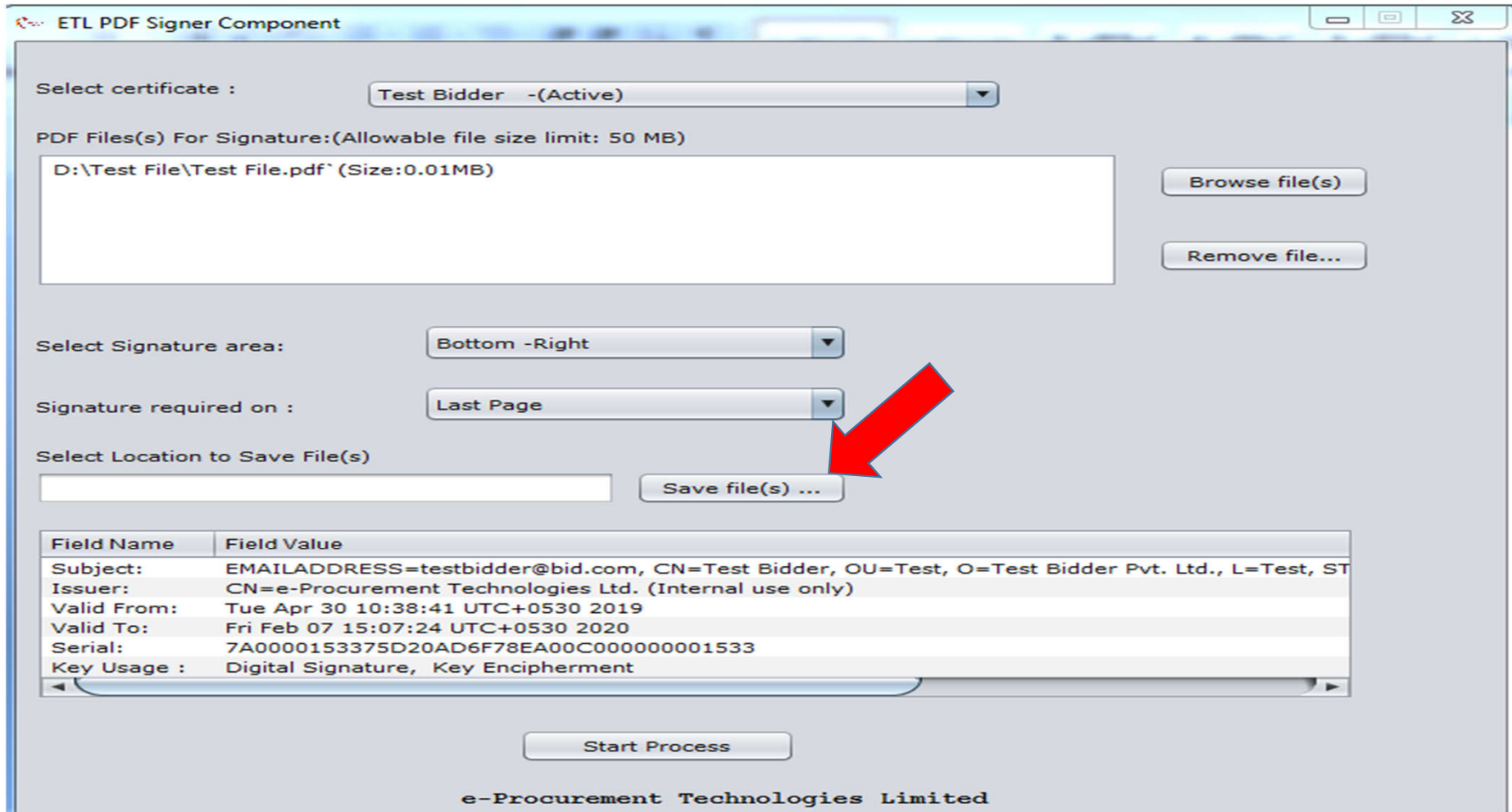
Step - 4. Click on BROWSE and select the document.



Step - 5. Selected file will display on signature field.



Step - 6. Click on “Save File(s)” button to Select Document.



ETL PDF Signer Component

Select certificate : Test Bidder -(Active)

PDF Files(s) For Signature:(Allowable file size limit: 50 MB)

D:\Test File\Test File.pdf (Size:0.01MB)

Browse file(s)

Remove file...

Select Signature area: Bottom -Right

Signature required on : Last Page

Select Location to Save File(s)

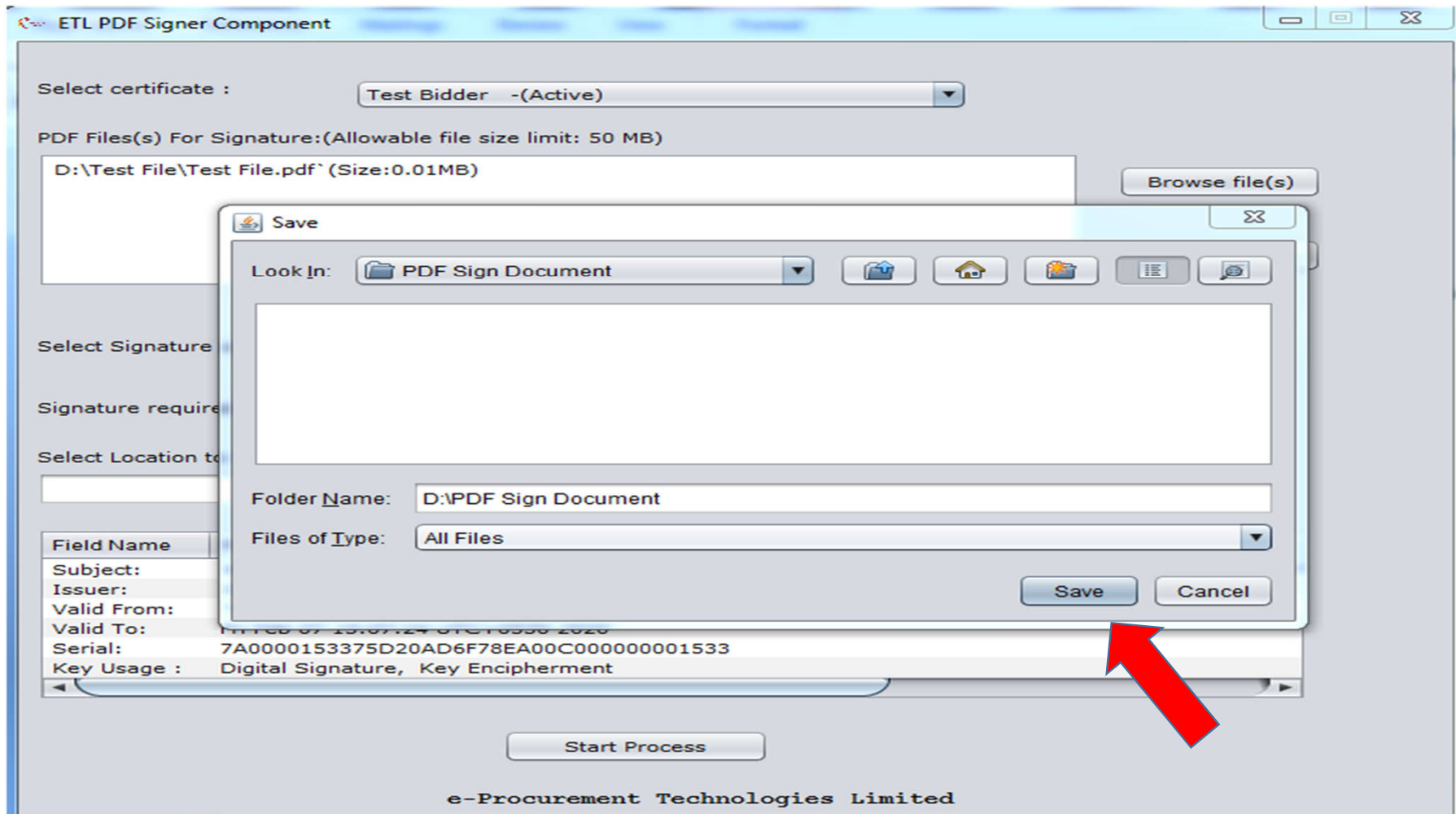
Save file(s) ...

Field Name	Field Value
Subject:	EMAILADDRESS=testbidder@bid.com, CN=Test Bidder, OU=Test, O=Test Bidder Pvt. Ltd., L=Test, ST
Issuer:	CN=e-Procurement Technologies Ltd. (Internal use only)
Valid From:	Tue Apr 30 10:38:41 UTC+0530 2019
Valid To:	Fri Feb 07 15:07:24 UTC+0530 2020
Serial:	7A0000153375D20AD6F78EA00C000000001533
Key Usage :	Digital Signature, Key Encipherment

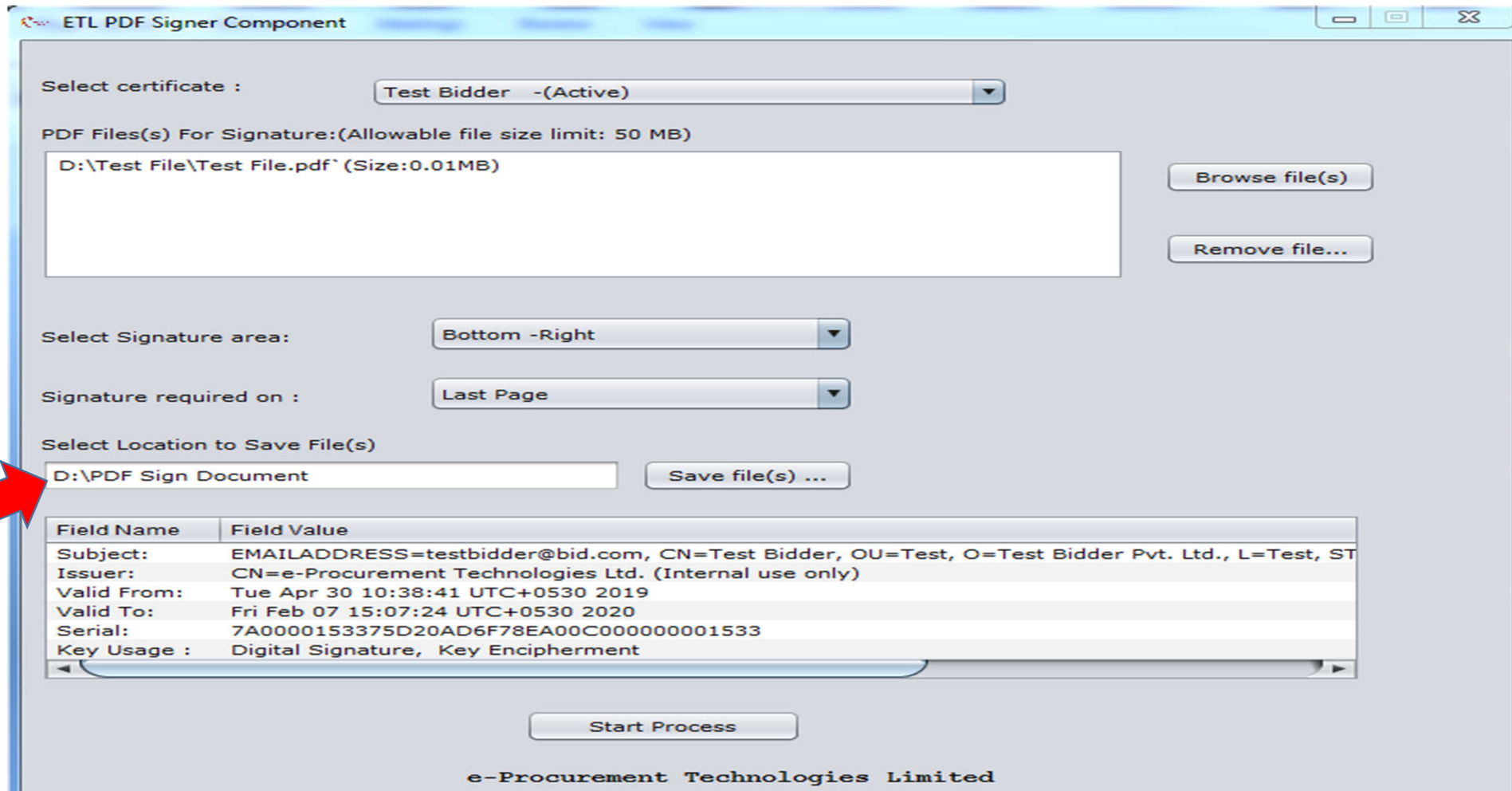
Start Process

e-Procurement Technologies Limited

Step - 7. Click on “Save” button to save Signed file in desired location



Step - 8. Selected file will display on 'Save file(s)' field.



ETL PDF Signer Component

Select certificate : Test Bidder -(Active)

PDF Files(s) For Signature:(Allowable file size limit: 50 MB)

D:\Test File\Test File.pdf` (Size:0.01MB)

Browse file(s)

Remove file...

Select Signature area: Bottom -Right

Signature required on : Last Page

Select Location to Save File(s)

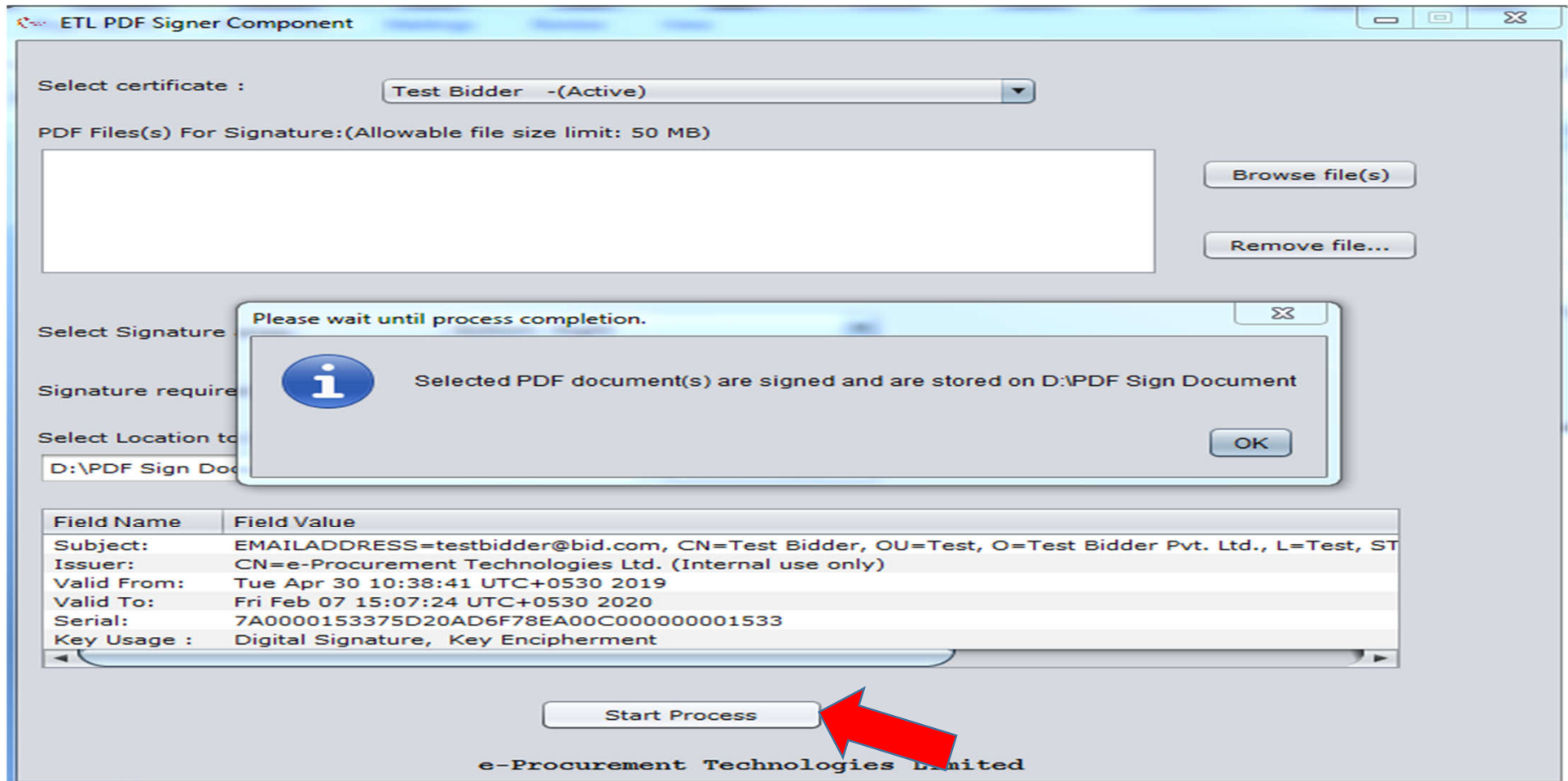
D:\PDF Sign Document Save file(s) ...

Field Name	Field Value
Subject:	EMAILADDRESS=testbidder@bid.com, CN=Test Bidder, OU=Test, O=Test Bidder Pvt. Ltd., L=Test, ST
Issuer:	CN=e-Procurement Technologies Ltd. (Internal use only)
Valid From:	Tue Apr 30 10:38:41 UTC+0530 2019
Valid To:	Fri Feb 07 15:07:24 UTC+0530 2020
Serial:	7A0000153375D20AD6F78EA00C000000001533
Key Usage :	Digital Signature, Key Encipherment

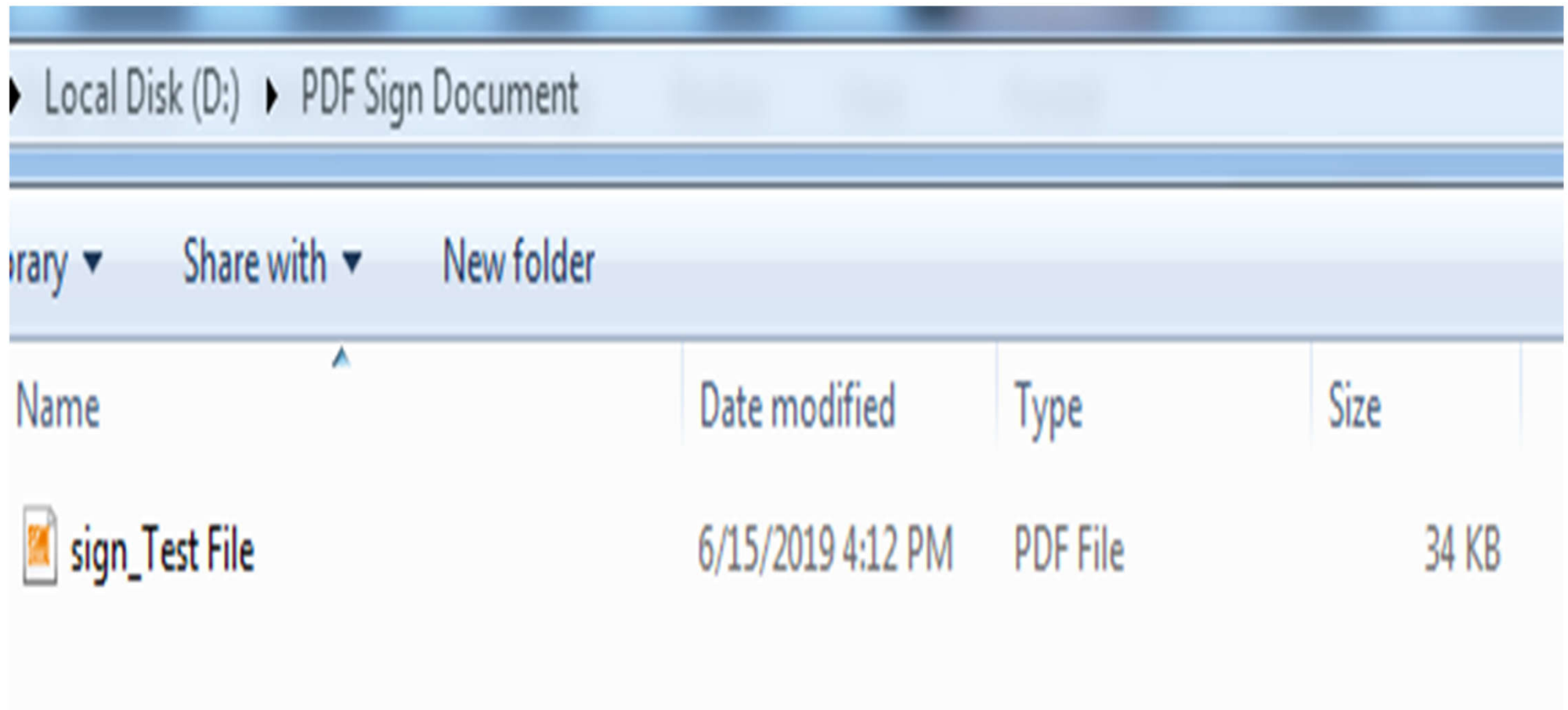
Start Process

e-Procurement Technologies Limited


Step - 9. Click on “Start Process” button to complete process. After clicking on “Start process” button, user will get one alert message for successful completion of process



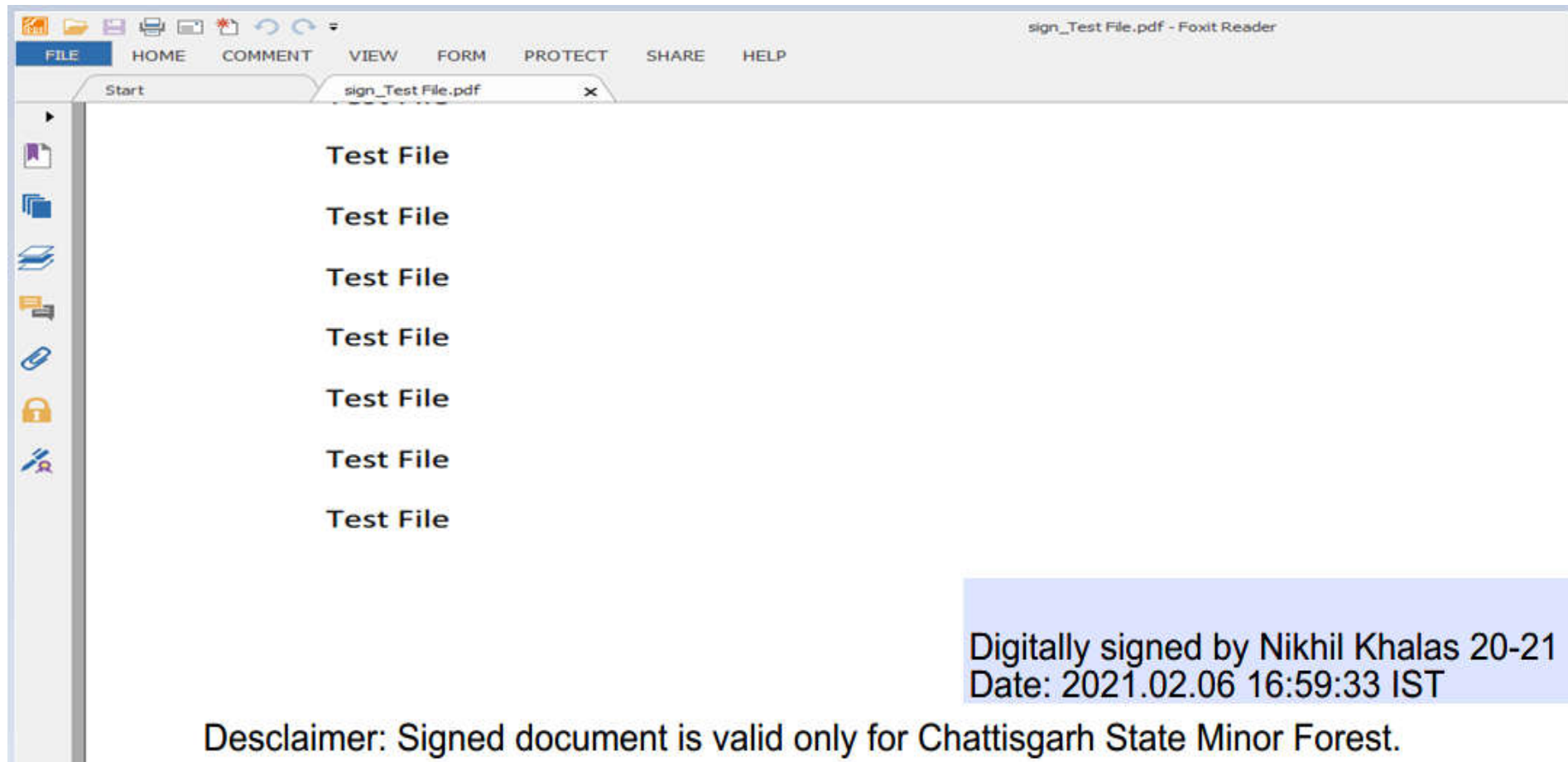
Step - 10. Signed Document in Saved folder



The screenshot shows a Windows File Explorer window. The address bar at the top indicates the current location is 'Local Disk (D:) > PDF Sign Document'. Below the address bar, there are buttons for 'Library', 'Share with', and 'New folder'. The main area of the window displays a table of files. The table has four columns: 'Name', 'Date modified', 'Type', and 'Size'. A single file is listed in the table: 'sign_Test File', which is a PDF File, modified on 6/15/2019 at 4:12 PM, and has a size of 34 KB. The file icon is a document with a signature line.

Local Disk (D:) > PDF Sign Document			
Library ▼ Share with ▼ New folder			
Name	Date modified	Type	Size
 sign_Test File	6/15/2019 4:12 PM	PDF File	34 KB

Signed Document Format



E-mail the e-signed Document

- Purchasers are requested to e-mail the e-signed Purchaser's Agreement to concerned Managing Director, District Union / Chief Conservator of Forests and ex-officio Chief General Manager, Circle

PDF signer tool validation messages.

1) When user tries to:

- Open tool ,but if our service is not working or not available at that time. it will give message as "*Please try later as service not available.*"
- Select file which is not a pdf file.it will give message as "*Please select PDF file.*"
- Sign already signed pdf. it will give message as "*Selected document is digitally signed. Please select other document.*"
- Sign a password protected pdf. it will give message as "*selected PDF is password protected, kindly select unprotected PDF file to sign.*"
- Sign pdf file which is already selected in same list. it will give message as "*above listed file(s) are already available in the list.*"
- Select more than 10 files at once. it will give message as "*You can select at the most 10 files at a time.*"
- Remove file from the list but any file is not selected .it will give message as "*Select file from list*".

2) When user clicks 'Start Process' button

- But no files is available on the list.it will give message as "*please select files first*".
- It will give message as " *Selected PDF document(s) are signed and are stored on*“
- But no path is selected as destination. it will give message as "*please select path first*".
- But certificate is not selected then it will give message as "*please select certificate first*."

3) When user select.

- An expired certificate it will give message as "*Selected certificate is Expired*".
- certificate with invalid issuer ,it will give message as "*Selected certificate has Invalid Issuer*".
- Revoked certificate ,it will give message as "*Selected certificate is Revoked*"

For Guidance, Please Contact to website's contact us Page or send email.

•Thank You...